



Important Notice and Disclaimer

This presentation (**Presentation**) is dated 24 May 2022 and has been prepared by Aroa Biosurgery Ltd, New Zealand company number 1980577, ARBN 638 867 473 (**AROA** or the Company).

Information in this Presentation

The information in this Presentation is of a general background nature, is in summary form and does not purport to be complete. It does not contain all information relevant or necessary for an investment decision or that would be required to be included in a prospectus or other disclosure document under the Corporations Act for an offer of securities in Australia or in any other jurisdiction. The content of this Presentation is provided as at the date of this Presentation (unless otherwise stated). Except as required by applicable law, AROA does not plan to publicly update or revise any information contained in, or provided with, this Presentation whether as a result of any new information, future events, changed circumstances or otherwise.

Not a prospectus or an offer of securities

This Presentation is not a prospectus or any other offering document under Australian law (and will not be lodged with the Australian Securities Investments Commission or with ASX Limited (ASX) as such) or under the law of any other jurisdiction in which an offer of securities may be received. Nothing in this Presentation should be construed as an invitation, offer or recommendation of securities in AROA (or any of its subsidiaries) for subscription, purchase or sale in any jurisdiction.

Future performance

Past performance information in this Presentation is given for illustrative purposes only and should not be relied upon (and is not) an indication of future performance. The Presentation contains certain "forward-looking statements". The words "forecast", "expect", "anticipate", "estimate", "intend", "believe", "guidance", "should", "could", "may", "will", "predict", "plan" and other similar expressions are intended to identify forward-looking statements. Indications of, and guidance on, future earnings and financial position and performance (e.g. references to FY23 figures) are also forward-looking statements, as is the 'Outlook' section in this Presentation. These statements are based on current expectations and assumptions regarding AROA's business and performance, the economy and other circumstances. As with any projection or forecast, forward-looking statements in this Presentation are inherently uncertain and susceptible to changes in circumstances. Opinions may involve significant elements of subjective judgement and assumptions as to future events which may or may not be correct. Actual results, performance or achievements may differ materially from those expressed or implied in forward looking statements and statements of opinion. In particular, the market data referenced in this Presentation was prepared before the onset of COVID-19, the economic effect of which is currently not possible to predict with any certainty. While the Company has no reason to believe that the markets to which the data relates will not return to the operating levels experienced before COVID-19, the impact of COVID-19 (if any) on the market data referenced is not possible to currently predict with any certainty and investors are cautioned against placing undue reliance on such data.

IP notice

AROA, AROA ECM, Endoform, Myriad Matrix, Myriad Morcells, Myriad Ultra, Symphony and Enivo are trademarks of Aroa Biosurgery Limited. All other trademarks are properties of their respective owners. ©2022 Aroa Biosurgery Limited

AROA at a Glance

Well established high-growth soft tissue regeneration company



FY22 NZ\$39m 81% YoY growth



Forecast FY23

□□□ \$51-55m¹

Product Sales



Strong
NZ\$56m
cash balance



6 patented product families

selling in United States



>US\$2.5b² TAM

for existing products



AROA ECM™ platform

for new products, line extensions & enables AROA's Dead Space Management platform



Forecast FY23 77%¹



>40

Peer Reviewed Publications



5 million+

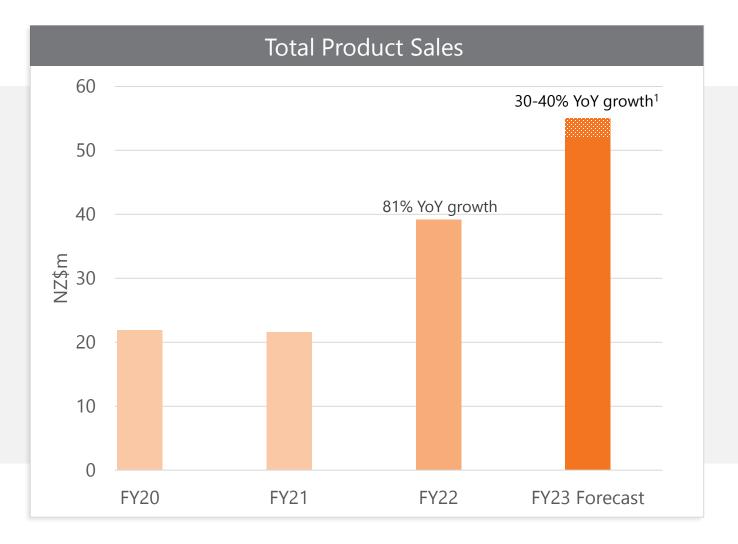
AROA products applied in treating patients

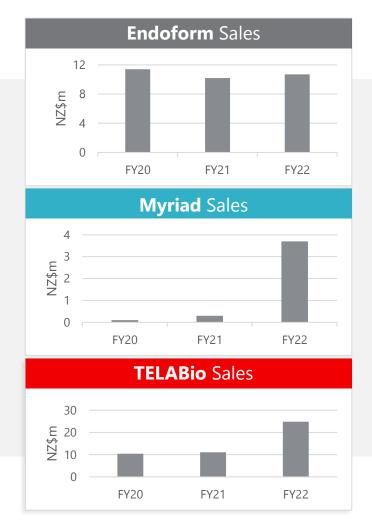
- 1. Given the dynamic and evolving impact of COVID-19, guidance is subject to no material decline in US medical procedure numbers or sustained disruption to AROA's manufacturing or transportation activities and TELA Bio, Inc. delivering on its revenue guidance of US\$40-45million in CY22 (TELA Bio press release dated 10 May 2022). It also assumes an average NZD/USD exchange rate of 0.70.
- 2. SmartTRAK BiomedGPS data 2020; DRG Millennium Research data; Hernia Repair Devices, 2020, AROA management estimates; DRG Millennium Research, Breast Implants & Reconstructive devices, 2018. Market data was prepared before the onset of COVID-19, the economic effect of which is currently not possible to predict with any certainty. Consequently, while the Company has no reason to believe that the market data does not remain accurate based on the relevant markets operating normally, the impact of COVID-19 on the market data that is referenced is not possible to currently predict with any certainty and investors are cautioned against placing undue reliance on such data.





Products sales have grown 81% YoY



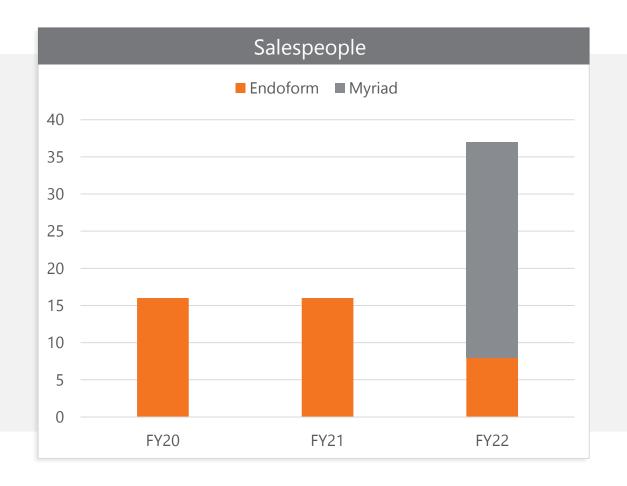


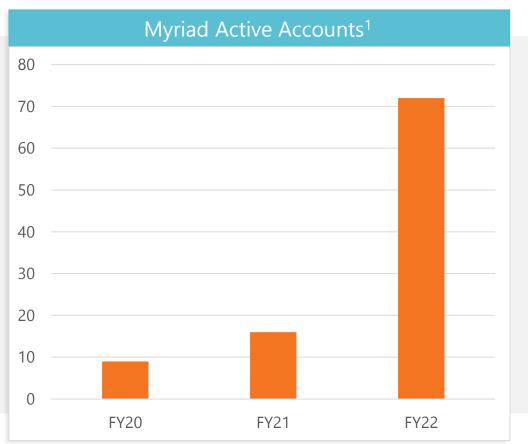
^{1.} Given the dynamic and evolving impact of COVID-19, guidance is subject to no material decline in US medical procedure numbers or sustained disruption to AROA's manufacturing or transportation activities and TELA Bio, Inc. delivering on its revenue guidance of 36-53% growth in CY22 compared to CY21. It also assumes an average NZD/USD exchange rate of 0.70.





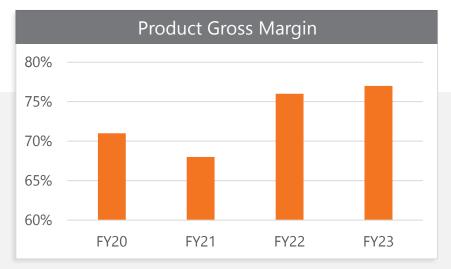
Sales force has grown by 130%







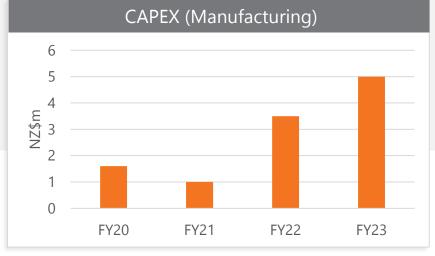
Manufacturing



Ongoing margin improvement



New facility increases capacity

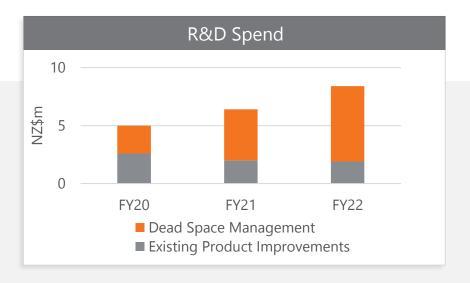


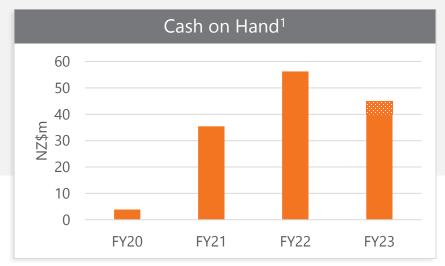
Adding new plant & equipment



្វាំ Use of Funds



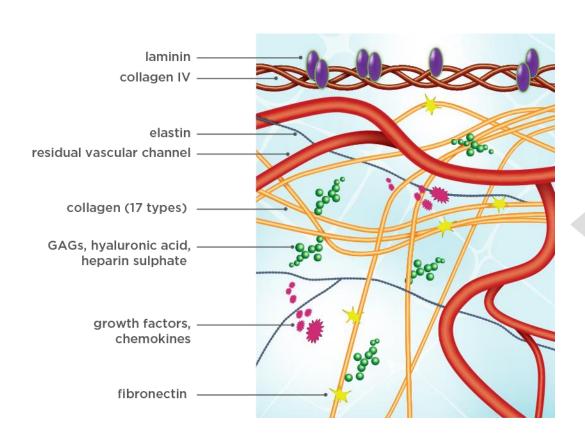







AROA ECM – Structure & Biology for Regenerative Healing

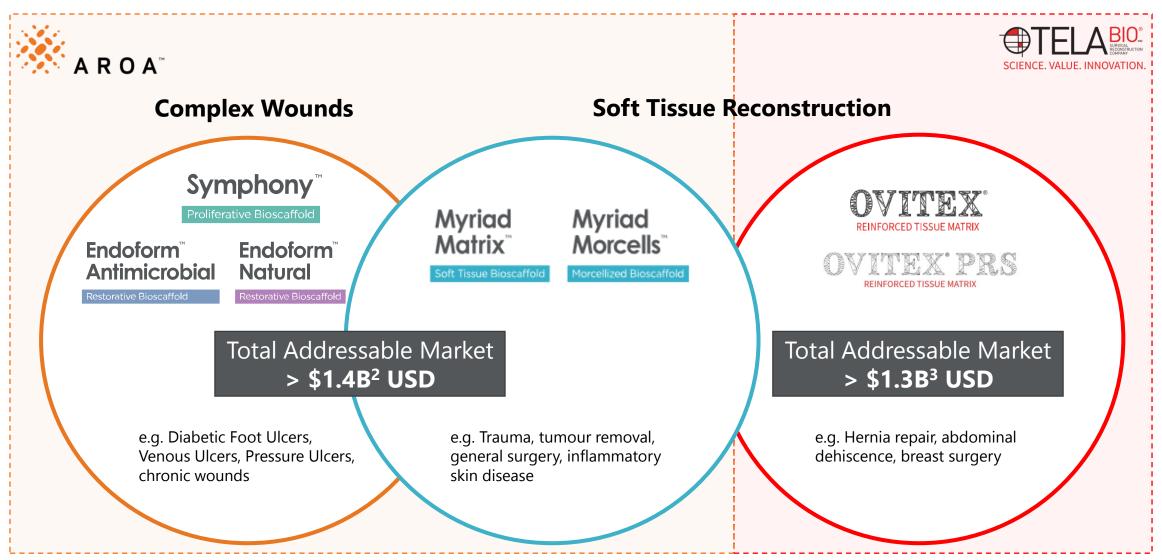
Unique Extracellular Matrix (ECM) derived from ovine forestomach







Substantial Growth Opportunities > \$2.5B¹ TAM

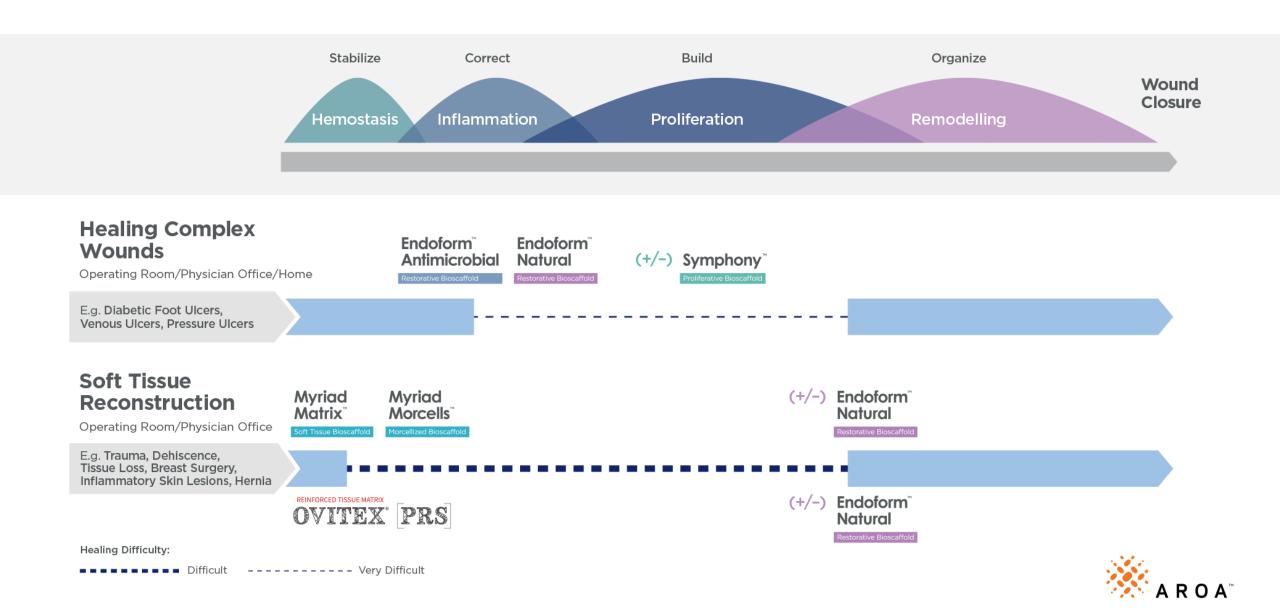


- 1. SmartTRAK BiomedGPS data 2020; DRG Millennium Research data; Hernia Repair Devices, 2020, AROA management estimates; DRG Millennium Research, Breast Implants & Reconstructive devices, 2018.
- 2. SmartTRAK BiomedGPS data 2020. Aroa management estimates.
- 3. DRG Millennium Research data; Hernia Repair Devices, 2020. DRG Millennium Research, Breast Implants & Reconstructive devices, 2018.




Product portfolio

Purposefully designed for specific wound types, stage of healing & site of care

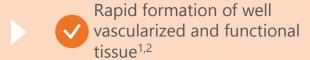


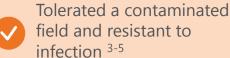
Clinical Evidence

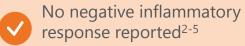


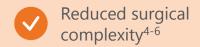












Endoform Venous Leg Ulcers Real World Study **Myriad** Registry 75 patients recruited & >2 publications

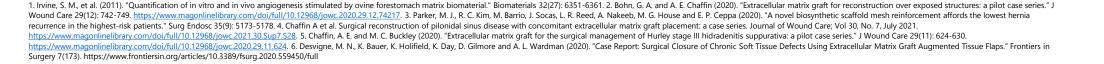
Myriad reconstruction of complex lower extremity wounds

Symphony Pilot Study -

Completed by Mar'23

Symphony

Randomised Control Trial Initiated **BRAVO I** Study – 24-month final data





Enivo (Dead Space Management Platform)

Clinical Need



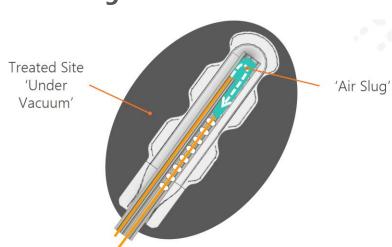
Clinical Speciality	Surgical Sites	Complications
General	Various (Hernia, Laparotomy etc)	9.6% increase in mortality associated with surgical wound dehiscence (SWD) 1
		SSIs require 7 – 11 days² extra hospital care (~US \$38,656)³
		Patients with SWD have 61% higher odds of readmission within 30 days1
Plastics & Reconstructive	Mastectomy / Breast Recon.	Dehiscence after abdominopelvic surgery requires ~9.4 days of extra hospital care (US \$40,323) ⁴
	Abdominoplasty	
Orthopaedics	Trauma	Additional US \$51,364 ⁵ cost to treat orthopaedic trauma patients with SSIs
	Hip Revision	
Obstetrics & Gynecology	Caesarean	1.9% to 7.6% incidence ¹ of dehiscence following caesarean section

- 1. Ousey et. al. (2018) Surgical wound dehiscence: improving prevention and outcomes
- 2. Anderson et. al. (2014) Strategies to prevent surgical site infections in acute care hospitals: 2014 update
- 3. KCI Prevena Active Incision Management Product Brochure
- 4. Shanmugam et. al. (2015) Postoperative wound dehiscence: predictors and associations
- 5. Thakore et. al. (2015) Surgical site infection in orthopedic trauma: a case-control study evaluating risk factors and cost

Dead Space Management



"Air Purged Vacuum Closure"



US Total Addressable Market >\$1B (AROA management estimate)



Outlook



Post-COVID

Improving access, hospital capacity & operating environment, more advanced sales pipeline.



AROA Direct Sales

Fully dedicated field sales team. Add 10-15 sales representatives in FY23.



TELA Bio[®] Momentum

Clinical outcomes & cost savings driving increasing adoption, revenue guidance 36-53% growth CY22 vs CY21¹



Product Synergies

Myriad Matrix, Myriad Morcells, Symphony & Endoform



Clinical Data

Existing clinicall evidence driving adoption. Continuing to build clinical evidence to support use in specific procedures



HealthTrust

Myriad Matrix and Myriad Morcells added to HealthTrust GPO contract



Pipeline Products

AROA & TELA Bio line
extensions
Enivo preclinical publication
Enivo FDA submission



Global Expansion

Regulatory approval in 50 countries, 23 distributors appointed and actively selling







CONTACTS

Simon Hinsley
Investor Relations
m +61 401 809 653
shinsley@aroabio.com

Matt Wright
Media
m +61 451 896 420
matt@nwrcommunications.com.au

Visit our website www.aroabio.com and find us on LinkedIn at www.linkedin.com/company/aroa-biosurgery-limited/

64 Richard Pearse Drive, Auckland 2022, New Zealand PO Box 107111, Auckland Airport, Auckland 2150, New Zealand

